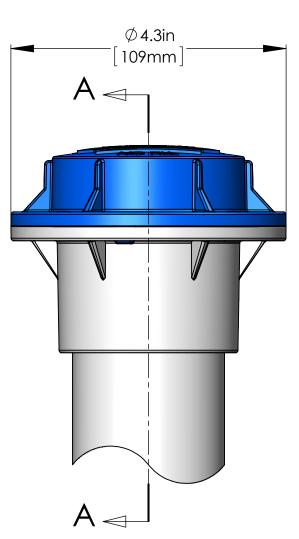
		8	7		6
D	ITEM NO.	DESCRIPTION		QTY.	
	1	2"	WELL DOCK BASE		1
	2	2"	WELL DOCK CAP		1
	3		VITON O-RING		2
	4	2'	' WELL RISER PIPE		1
	5	410 SS	SCREW (MAGNETIC)		3
	6	2" WELL DOCK EQUIPMENT SUPPORT RING		1	
	7	PADLOCK (	EXAMPLE; NOT INCLUD	ED)	1



7

С

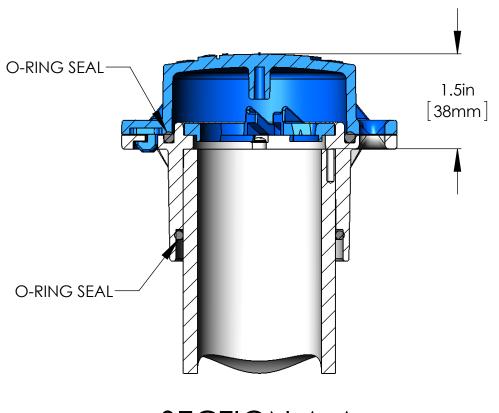
В

А

8



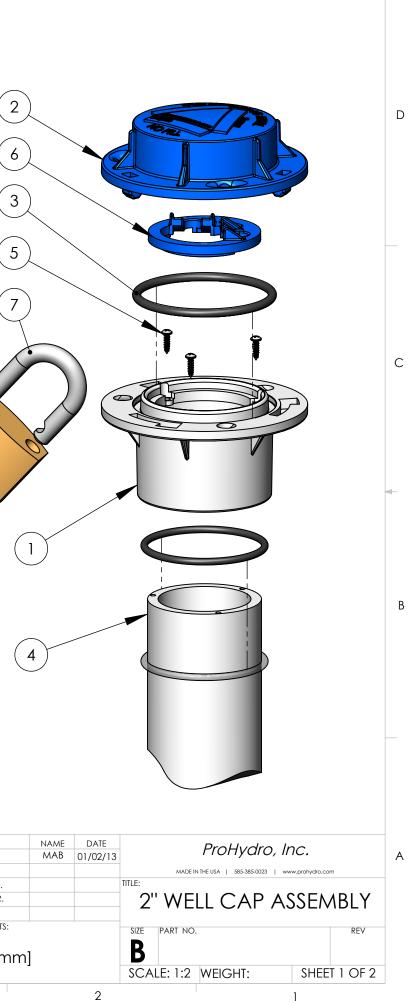
4



5

SECTION A-A SCALE 1 : 1.5

6	5	<sup>↑</sup> 4	3		
		INC. IS PROHIBITED.	DO NOT SCALE DRAWING		
	PROPERTY OF PROHYDRO INC. ANY REPRODUCTION IN PAF AS A WHOLE WITHOUT THE WRITTEN PERMISSION OF PROHYD		FINISH	1in [25.4mm]	
		THE INFORMATION CONTAINED IN THIS DRAWING IS THE SOLE			
		PROPRIETARY AND CONFIDENTIAL	MATERIAL	COMMENTS:	
			ASME Y14.5-2009	Q.A.	
			INTERPRET GEOMETRIC TOLERANCING PER:	MFG APPR.	
			THREE PLACE DECIMAL ± 0.005	ENG APPR.	
			ANGULAR: 1° TWO PLACE DECIMAL ± 0.01	CHECKED	
			TOLERANCES: FRACTIONAL ± 1/16	DRAWN	MAB
			UNLESS OTHERWISE SPECIFIED: DIMENSIONS ARE IN INCHES		NAME



1

2

3

